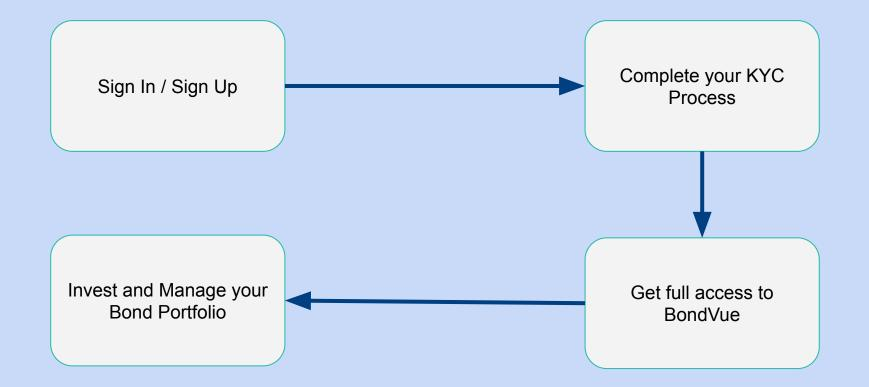
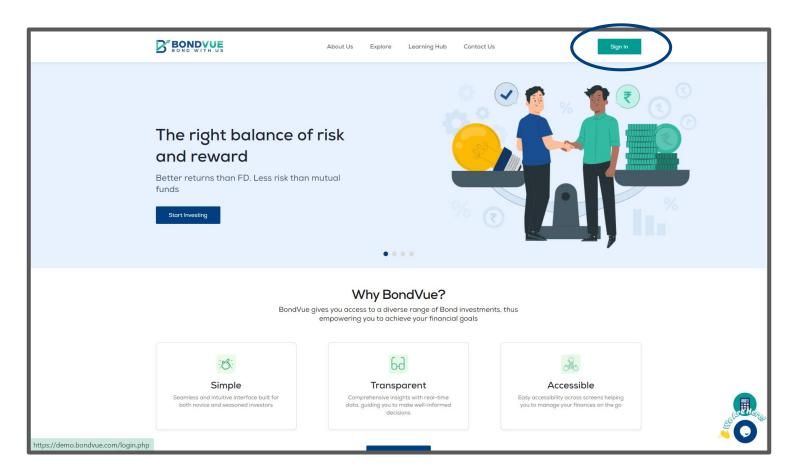


### **BondVue Onboarding Flow**

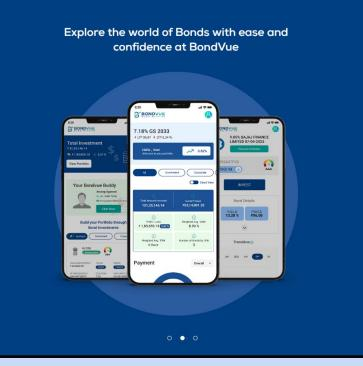






### An Existing User can Log-in to **BondVue** by 3 methods

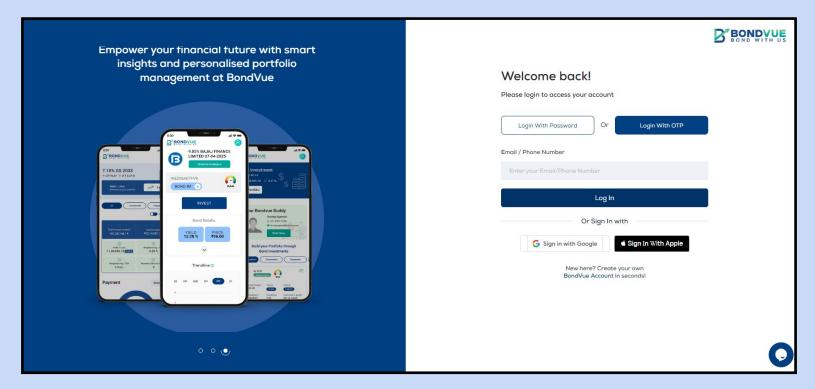
### I. By Entering their Email ID and Password



		BOND WITH US
Welcome back!		
Please login to access your account		
Login With Password Or	Login With OTP	
Email / Phone Number		
Enter your Email/Phone Number	Ũ	
Password		
Enter your Password	Ø	
	Forgot Password	4?
Log In		
Or Sign In with		
G Sign in with Google	Sign In With Apple	
New here? Create you BondVue Account in se		
		$\bigcirc$

#### SIGN IN

### II. By Entering their registered Phone Number followed by an OTP

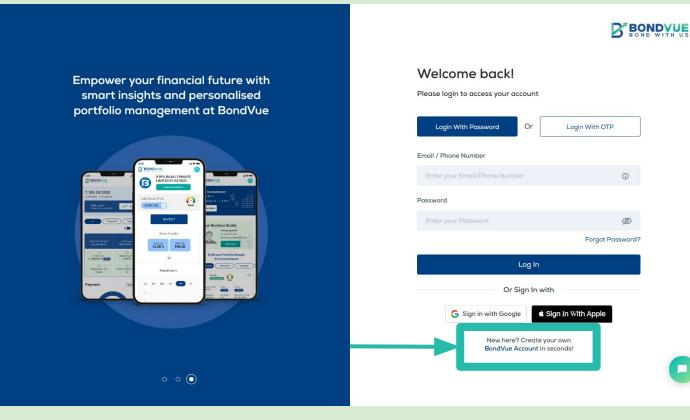


### III. By logging in via their Google Account or their Apple ID



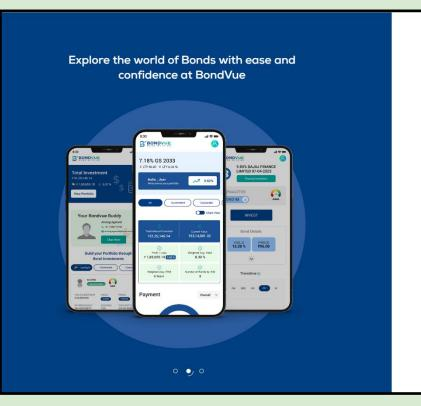


### 1. A New User you can sign up and create your BondVue account by:



Sign Up

### A. By entering your Basic Details

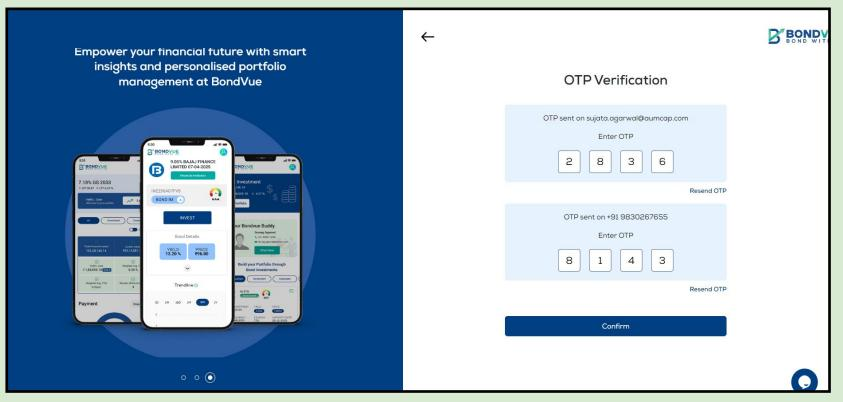


Sign Up	
Let's create your BondVue account	
Full name	
Phone Number	
Email	
Your Password	
Enter your pasword	Ø
Confirm Password	
Type your confirm pasword	Ø
ReferalCode	
Enter your ReferalCode (optional)	
I have read and agree to the Terms & Cond	ditions and Privacy Policy
I would like to receive the latest updates fro	om BondVue
Continue	
Continue	

#### B. By Signing in via their Google Account or their Apple ID

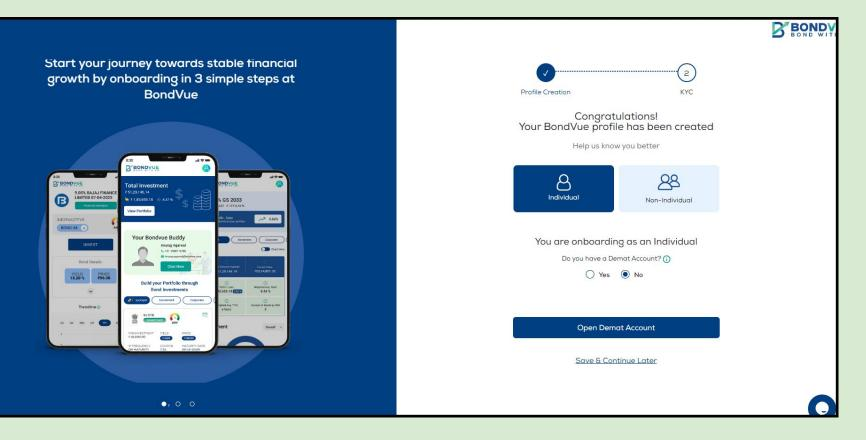


## 2. Activating your account by verifying your Mobile Number and Email ID



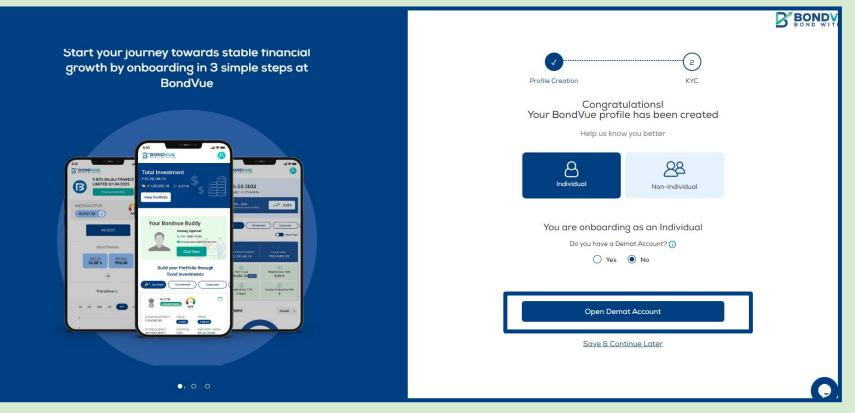
**KYC Process** 

#### A user can Sign Up as an Individual/Non-Individual

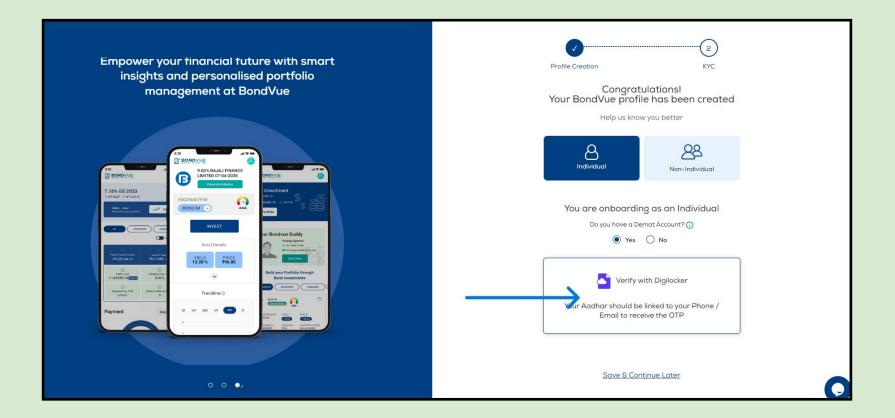


### Individual

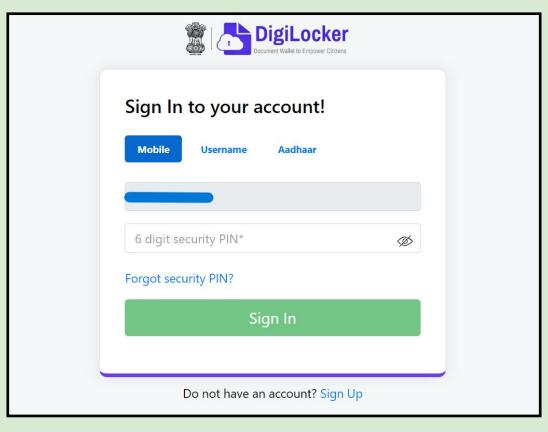
## A. Open New demat account: Follow the simple KYC Process as shown on the screen



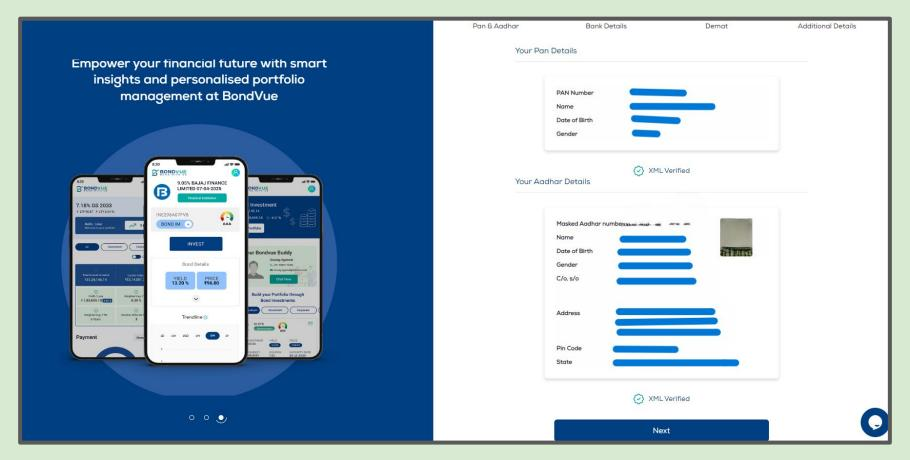
#### **B1. Existing Demat account - the following steps must be followed.**



### **B.2. Enter Mobile Number/Username/Aadhar Number and verify with you 6 Digit Security PIN**

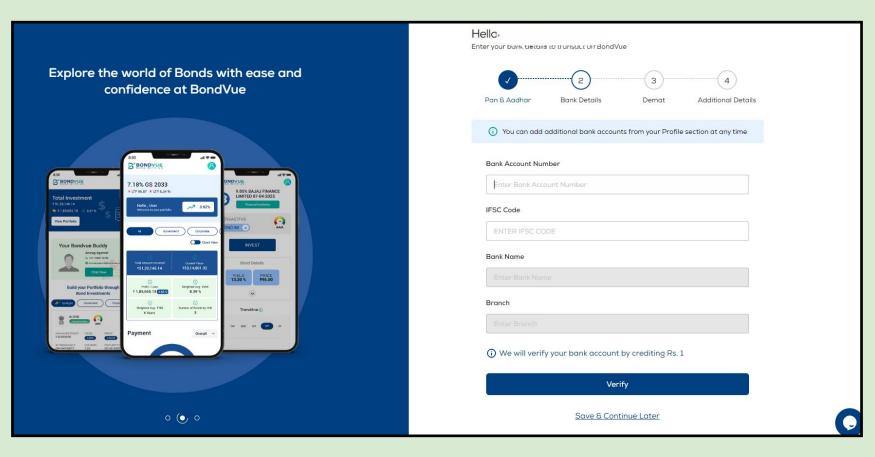


#### B.3. On successful verification your Aadhar & PAN Card details will appear.



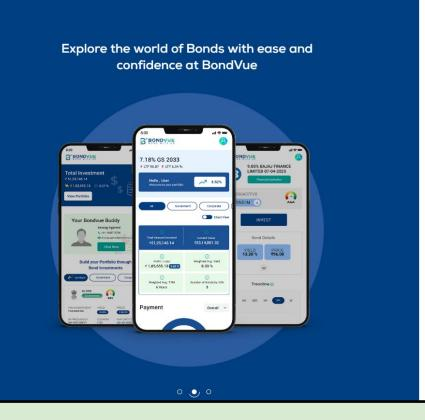
If verification is unsuccessful then upload you aadhar and PAN manually for verification. Sign Up

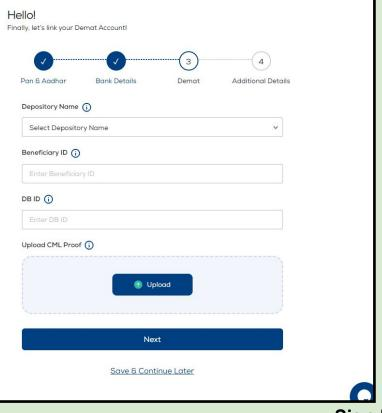
#### **B.4. Enter Bank Account details for bank verification.**



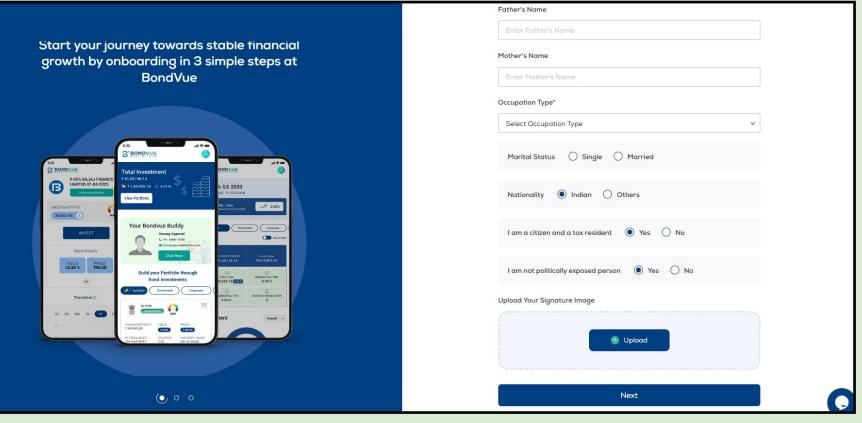
Rs 1/- will be credited to your account on successful verification\*

# B.5. Enter you existing Demat account details and upload you 'Client Master List' (CML) copy.

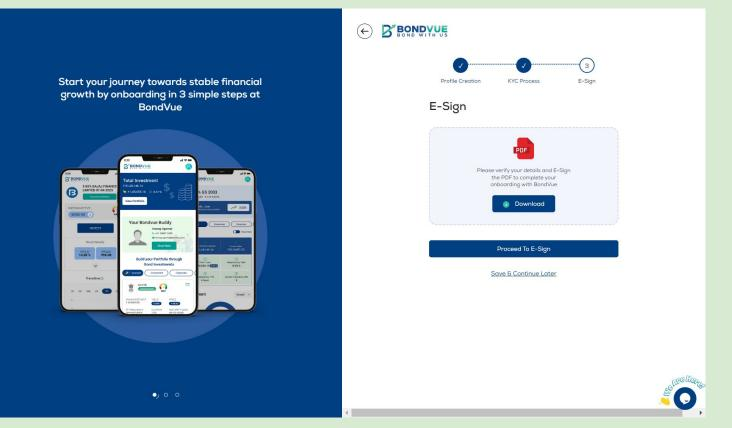




## **B.6.** Enter additional details as required and Sign on the Digital Signature board.



## **B.7.** Finally, complete the onboarding by reviewing and completing Esign on the summarized E-KYC document Provided.



#### **B.8. Please save a copy of the final copy of the Esigned Document.**

gistered Office: 38, 3rd Floor, 326/1 Actor andra Bode Road, 86 - 50 e. Un5120402033712813057 Bi Registration No: 942000318033 & Meedler 10: 90385		DYUE
	E-Sign	
Application Type* 🗹 New KYC	Modification KYC KYC Number	Bornhows000457
1.Personal Details		
Name (as per PAN)	****	
Date of tirth	******	$(\mathcal{P})$
Phone Number	******	
Email D	******	
PAN Number	******	
Aadhar Number	*********	
Father's Name	*****	
Mather's Name	*****	
Cender	Male 🗌 Female 📋 Transgender	
Maritai Status	Single W Married	
Nationality	Sindian D Other	
Occupation Type*	Private Sector     Putalic Sector     Government Servic     Business     Professional     Agriculture     Be     Housewife     Student     Others	
l em an Indian Citizen and a Taa Resident of India and no other country (FATCA)	🖉 Yes 🗆 No	
I am a Politically Exposed Person (PEP) or related to a PEP	Yes No	
2 Bank Details		
Barik Name	State Sark of India	
FSC Code	*****	

**Non Individuals** (applicable for Corporate, LLP, HUF, AOP & Trust and other entity) If the user is Onboarding as a Non Individual then they must Follow the following steps:

### 1. Select the entity type

### Explore the world of Bonds with ease and confidence at BondVue



0 0 0



#### Congratulations! Your BondVue profile has been created

Help us know you better



#### Please Select Entity Type

Select	^
Corporate	
LLP	
HUF	
Trust	

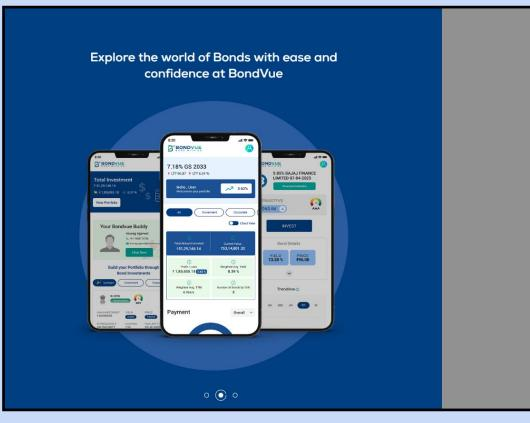


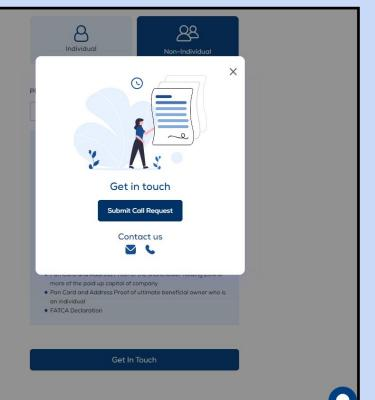
BOND

## 2. Depending on the type of the entity chosen a list documents will appear as below.

Start your journey towards stable financial growth by onboarding in 3 simple steps at BondVue	Please Select Entity Type
	<ul> <li>✓</li> <li>✓</li></ul>
Demokrative 125 Bendrative	Get In Touch
•, 0 0	

# 3. Arrange for the documents and click on 'Get in Touch' and 'Submit a call request' for a bondVue Representative to reach out to you.





# Upon successful KYC Verification the User can Now Invest in bonds on BondVue

Filters	Clear All			ity Q			
Investment Purpose	^	Spotlight Bonds	Government B	onds Corporate Bonds	Financial Institution Bonds	Sort By	: Yield (Low - High) v
Highest Safety							
Tax-free Returns				_			_
Short-term Investment		10.18% GS Governm	q _	<u>e</u> =	7.95% G.S a Governme	q	<u>_</u>
Regular Income		este sal	SOV			SOV	
Higher Returns than FD		MIN.INVESTMENT ₹10,000.00	YIELD	PRICE	MIN.INVESTMENT ₹ 10,000.00	VIELD	PRICE
Yield	~	IP FREQUENCY	COUPON	MATURITY DATE	IP FREQUENCY	COUPON	MATURITY DATE
Remaining Tenure	~	HALF-YEARLY	10.18%	11-09-2026 (2Y 9M LEFT)	HALF-YEARLY	7.95%	28-08-2032 (BY 8M LEFT)
Coupon (%)	~						
Payment Frequency	~	Invest	View Details		Invest	View Details	
Credit Rating	~						
Min.Investment amount	~	6.01% GOV	/T. STOCK	=	6.13% GOV	T. STOCK	<u> </u>
Issuer Category	~	2028 Governm	ent	sov	2028 Governme	nt	sov %=
Issuer Sub-Category	~					5.5 (58) (8) (8)	
Taxation		MIN.INVESTMENT ₹ 10,000.00	VIELD	PRICE	MIN.INVESTMENT ₹10,000.00	VIELD	PRICE
Security	ř	IP FREQUENCY	COUPON	MATURITY DATE	IP FREQUENCY	COUPON	MATURITY DATE
	~	HALF-YEARLY	6.01%	25-03-2028 (4Y 3M LEFT)	HALF-YEARLY	6.13%	04-06-2028 (4Y 6M LEFT)
Advanced Filters	~	(23-03-2025)	FIXED		04-06-2025	FIXED	4FOMLEFT)

#### **Full Access To BondVue**

### **Invest and Manage your Bond Portfolio**

